

SLS

DUBAI RESIDENCES

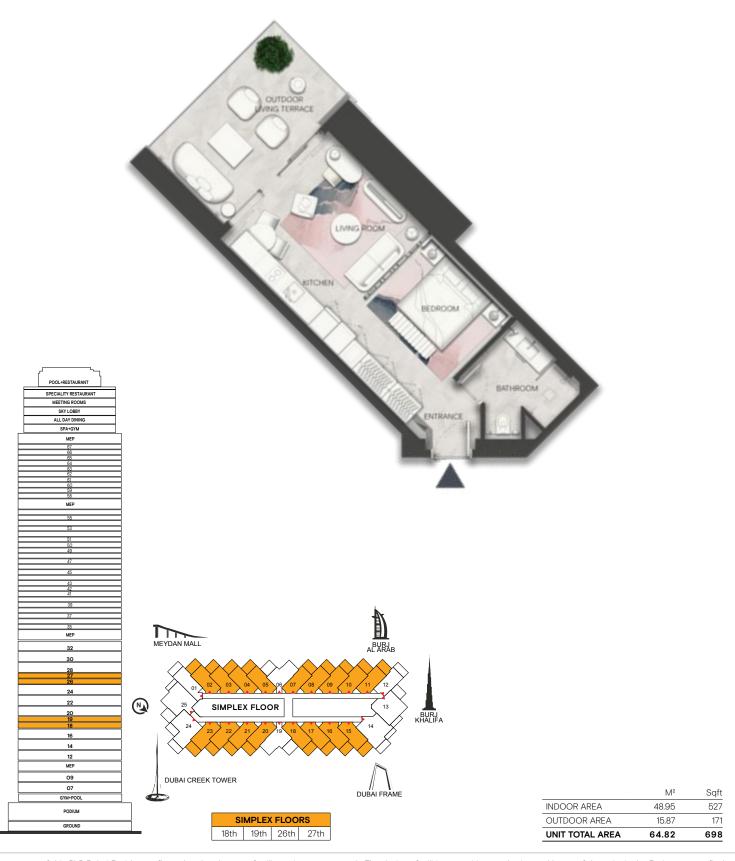
Redefining the living experience

FLOOR PLANS



STUDIO

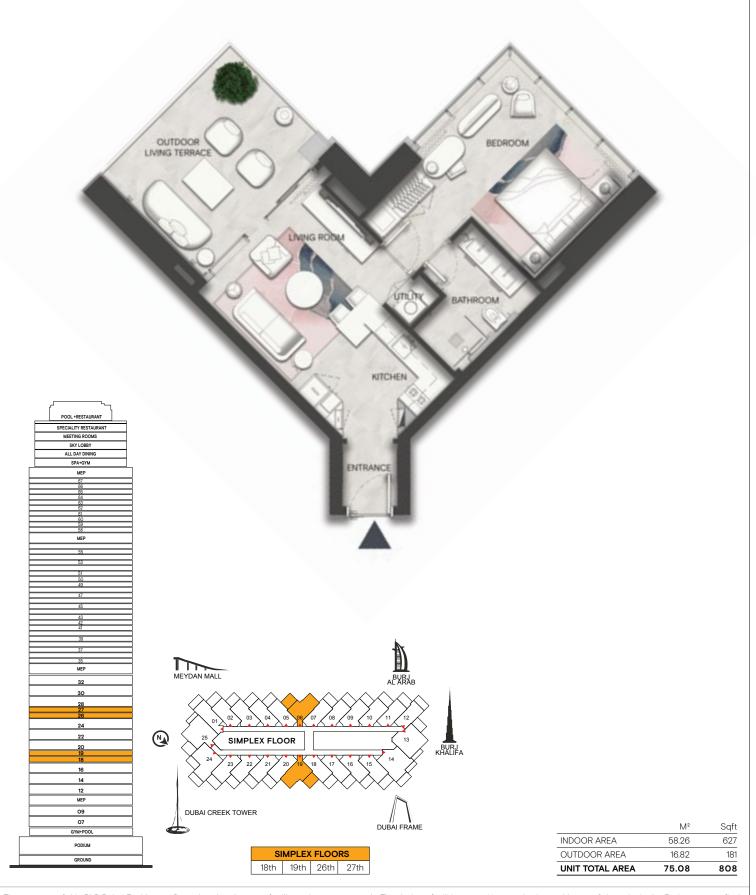






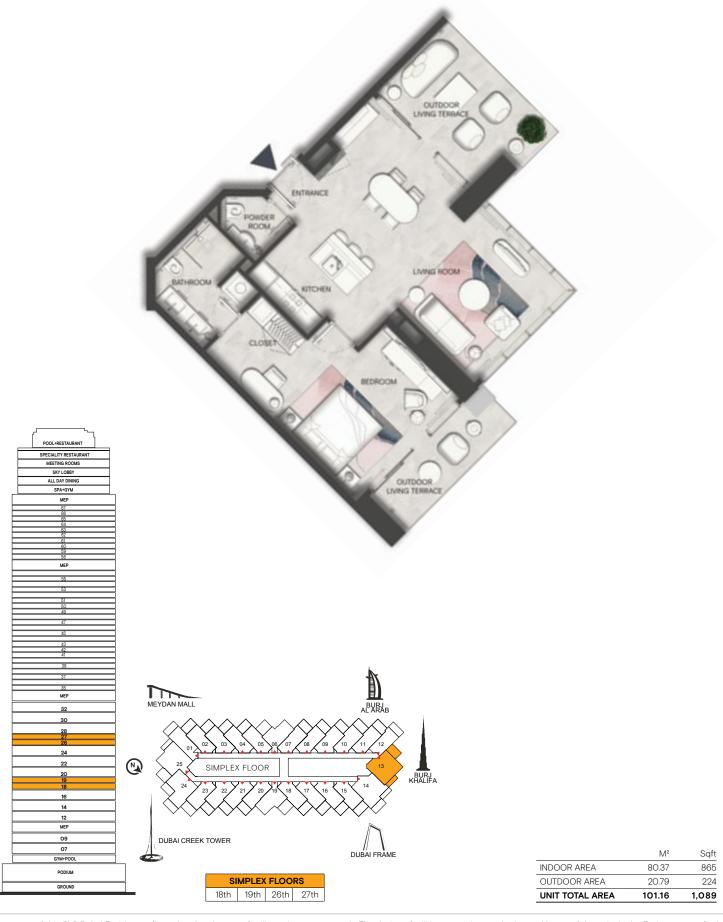
ONE BEDROOM TYPE A





ONE BEDROOM TYPE B

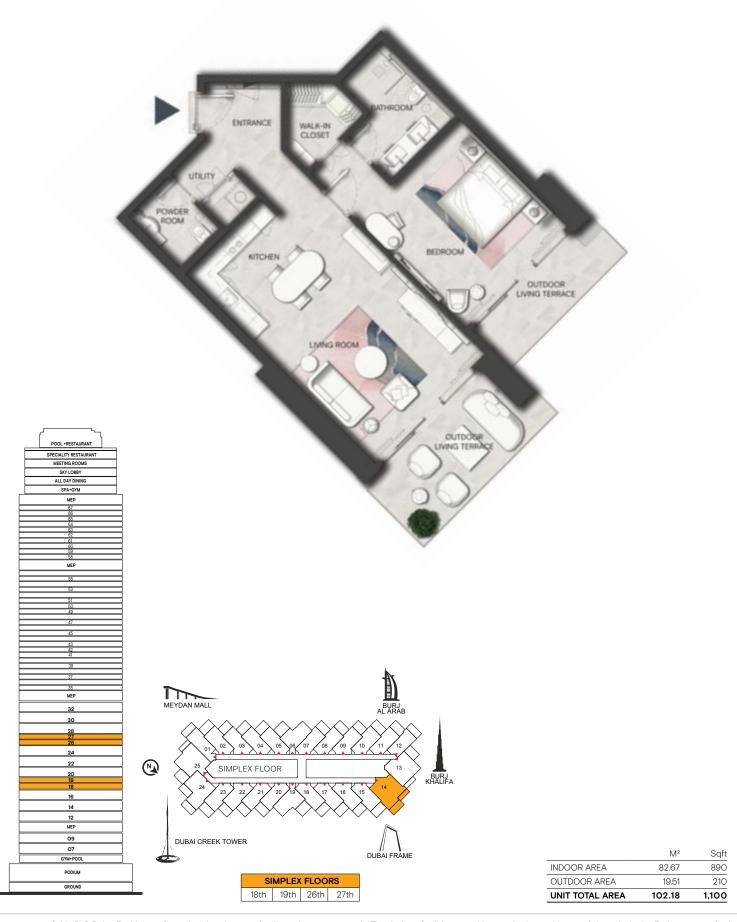






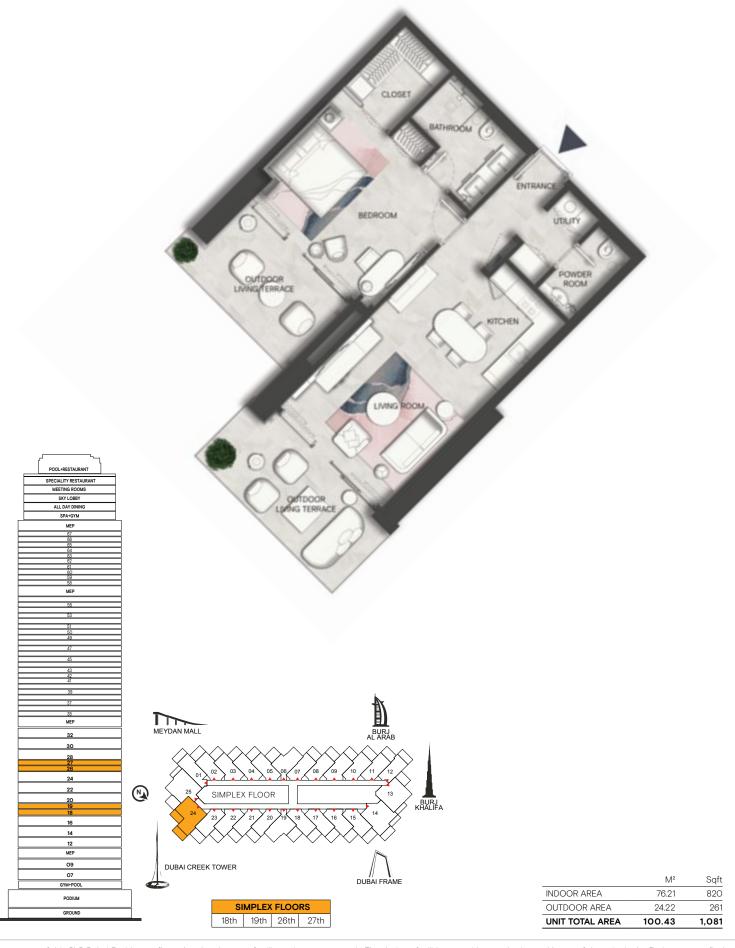
ONE BEDROOM TYPE C





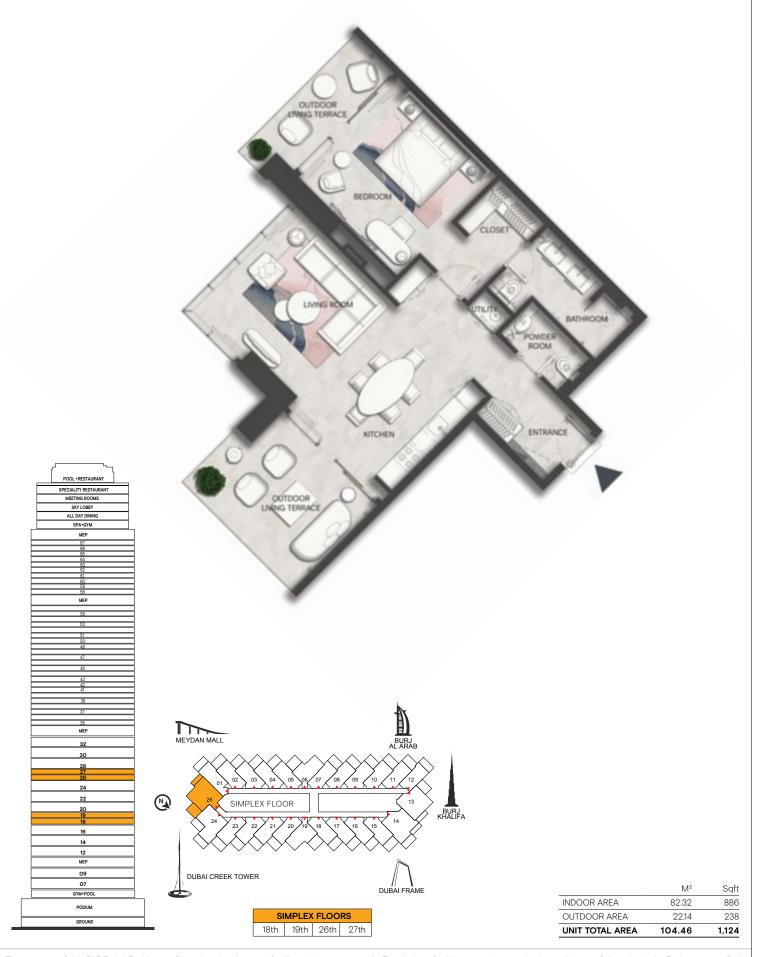
ONE BEDROOM TYPE D





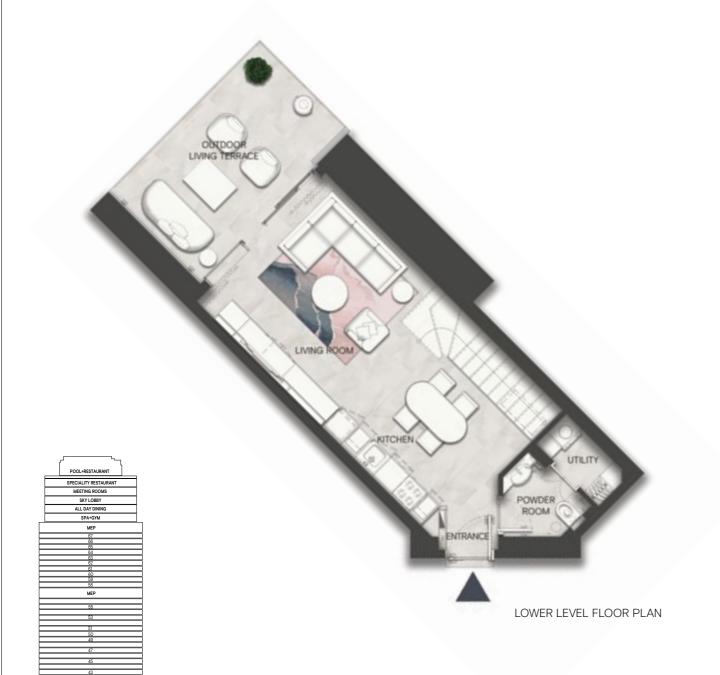
ONE BEDROOM TYPE E



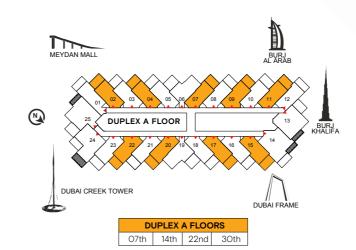


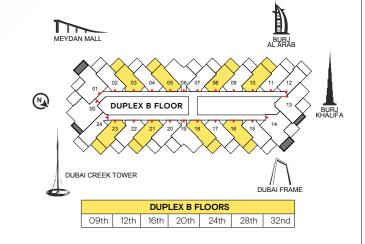
ONE BEDROOM LOFT TYPE A









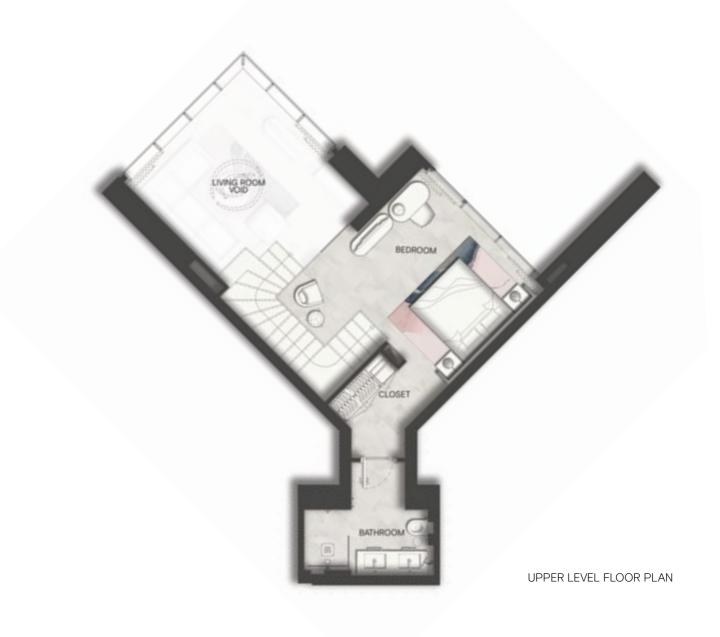


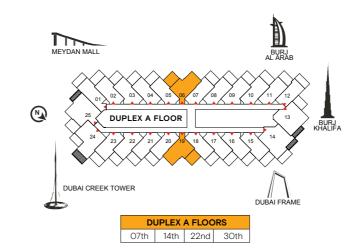
The contents of this SLS Dubai Residences floor plans brochure are for illustrative purposes only. The designs, facilities, amenities, numbering and layout of the units in the Project are not final and may be subject to change. Neither W O W Real Estate Development nor sbe Group (or their respective agents, consultants, affiliates or employees), warrants or assumes any legal liability or responsibility in any way for the accuracy, completeness, or usefulness of any information or illustrations contained within this floor plans brochure. The Developer is owned and operated independently to the brand operator and is solely responsible for the development of the Project. The "SLS" brand name and trade-marks are used under licence.

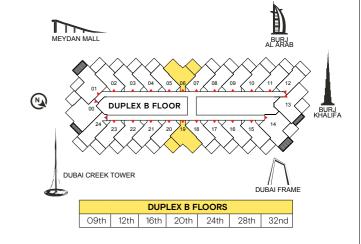
ONE BEDROOM LOFT TYPE B











The contents of this SLS Dubai Residences floor plans brochure are for illustrative purposes only. The designs, facilities, amenities, numbering and layout of the units in the Project are not final and may be subject to change. Neither W O W Real Estate Development nor sbe Group (or their respective agents, consultants, affiliates or employees), warrants or assumes any legal liability or responsibility in any way for the accuracy, completeness, or usefulness of any information or illustrations contained within this floor plans brochure. The Developer is owned and operated independently to the brand operator and is solely responsible for the development of the Project. The "SLS" brand name and trade-marks are used under licence.


UNIT TOTAL AREA

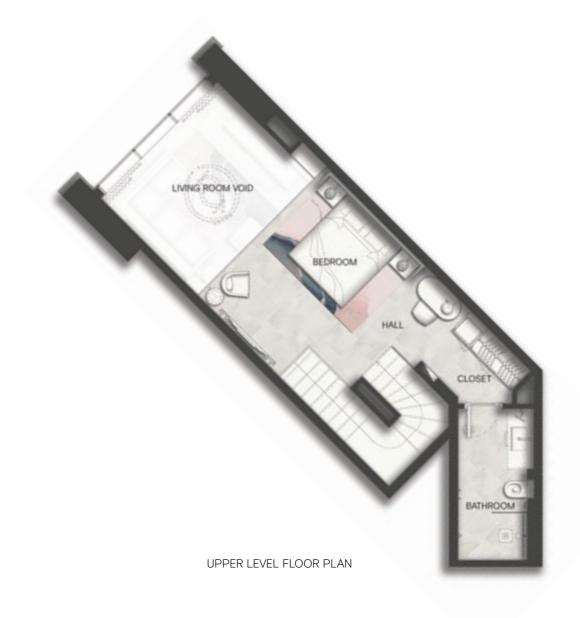
124.20


1,337

ONE BEDROOM LOFT TYPE C









PODIUM

	M²	Sqft
LOWER LEVEL INDOOR AREA	44.85	482
LOWER LEVEL OUTDOOR AREA	12.60	136
UPPER LEVEL INDOOR AREA	43.01	463

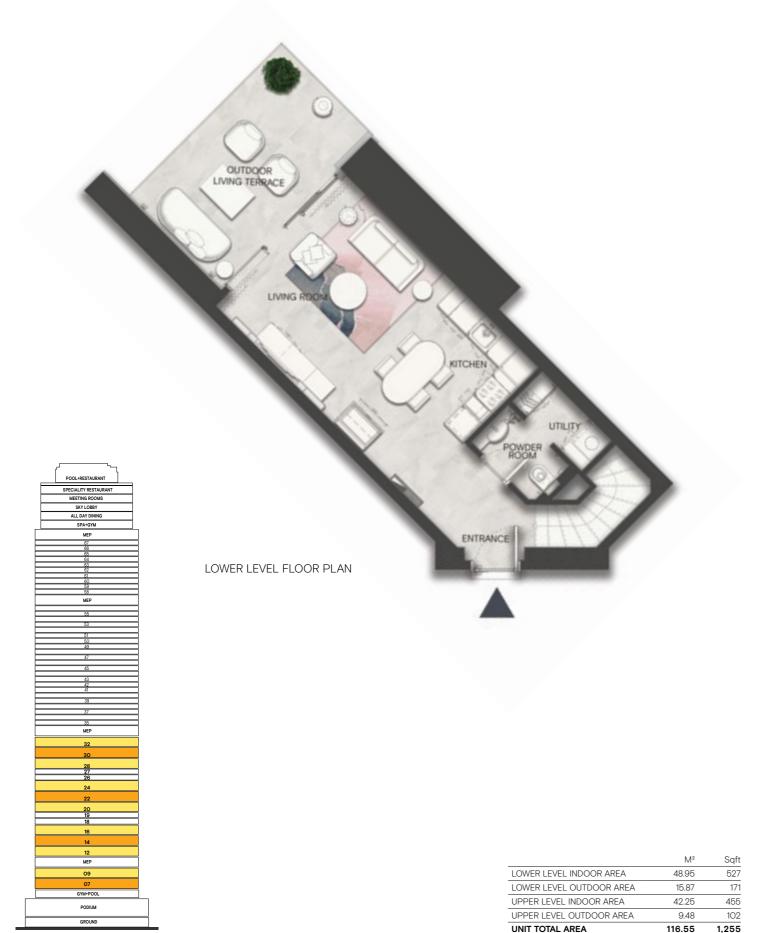
UNIT TOTAL AREA	100.46	1,081

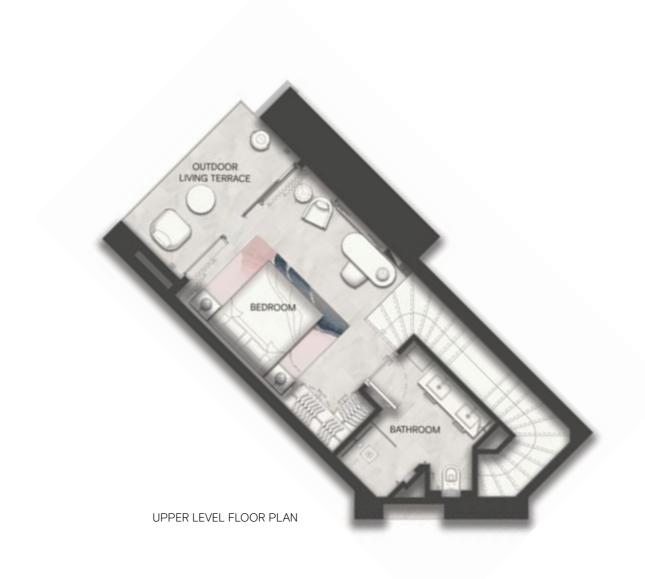
MEYDAN MALL	APXRAB					
01 02 03 04 05 06 05 06 00 00 00 00 00 00 00 00 00 00 00 00	07 08 09 10 11 12 BURJ KHALIFA DUBAI FRAME					
DUPLEX B FLOORS						
09th 12th 16th 20t	h 24th 28th 32nd					

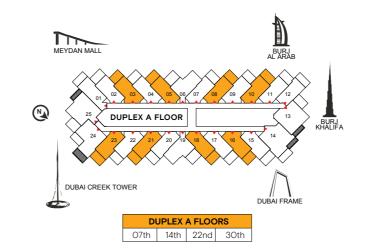
The contents of this SLS Dubai Residences floor plans brochure are for illustrative purposes only. The designs, facilities, amenities, numbering and layout of the units in the Project are not final and may be subject to change. Neither W O W Real Estate Development nor sbe Group (or their respective agents, consultants, affiliates or employees), warrants or assumes any legal liability or responsibility in any way for the accuracy, completeness, or usefulness of any information or illustrations contained within this floor plans brochure. The Developer is owned and operated independently to the brand operator and is solely responsible for the development of the Project. The "SLS" brand name and trade-marks are used under licence.

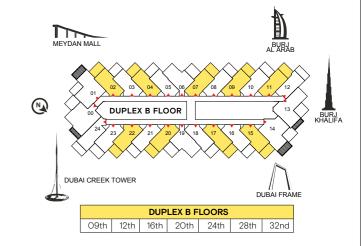
ONE BEDROOM DUPLEX TYPE A







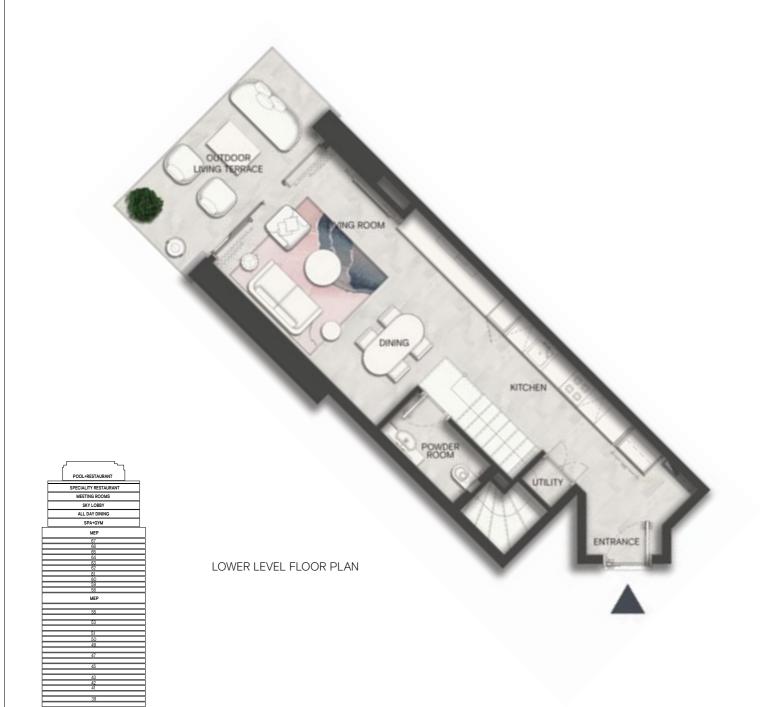





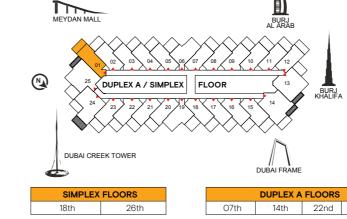
The contents of this SLS Dubai Residences floor plans brochure are for illustrative purposes only. The designs, facilities, amenities, numbering and layout of the units in the Project are not final and may be subject to change. Neither W O W Real Estate Development nor sbe Group (or their respective agents, consultants, affiliates or employees), warrants or assumes any legal liability or responsibility in any way for the accuracy, completeness, or usefulness of any information or illustrations contained within this floor plans brochure. The Developer is owned and operated independently to the brand operator and is solely responsible for the development of the Project. The "SLS" brand name and trade-marks are used under licence.

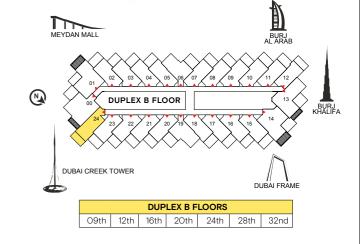
ONE BEDROOM DUPLEX TYPE B











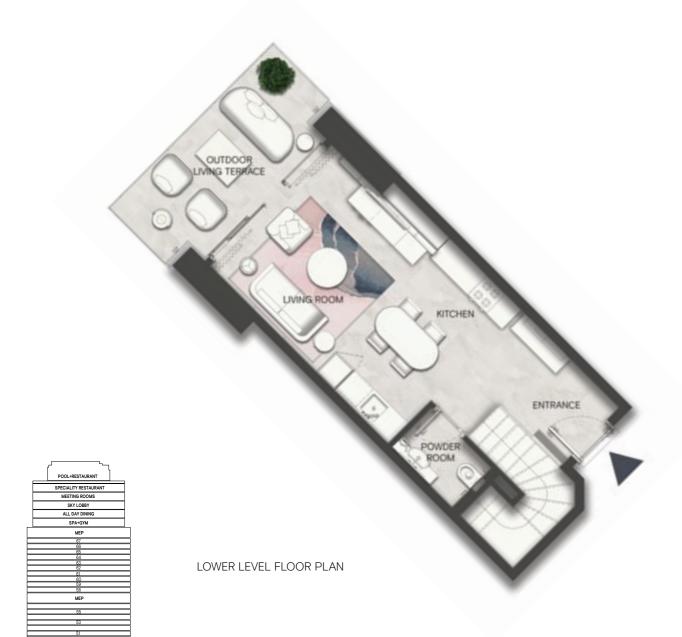
LINIT TOTAL AREA	115 29	1 241
UPPER LEVEL OUTDOOR AREA	9.10	98
UPPER LEVEL INDOOR AREA	40.11	432
LOWER LEVEL OUTDOOR AREA	12.64	136
LOWER LEVEL INDOOR AREA	53.44	575
	M²	Sqft

The contents of this SLS Dubai Residences floor plans brochure are for illustrative purposes only. The designs, facilities, amenities, numbering and layout of the units in the Project are not final and may be subject to change. Neither W O W Real Estate Development nor sbe Group (or their respective agents, consultants, affiliates or employees), warrants or assumes any legal liability or responsibility in any way for the accuracy, completeness, or usefulness of any information or illustrations contained within this floor plans brochure. The Developer is owned and operated independently to the brand operator and is solely responsible for the development of the Project. The "SLS" brand name and trade-marks are used under licence.

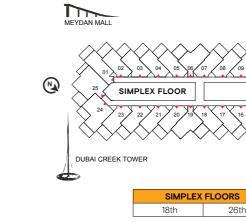
PODIUM

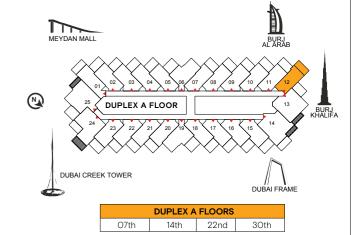
ONE BEDROOM DUPLEX TYPE C











UNIT TOTAL AREA	106.50	1.146
UPPER LEVEL OUTDOOR AREA	8.94	96
UPPER LEVEL INDOOR AREA	40.12	432
LOWER LEVEL OUTDOOR AREA	12.60	136
LOWER LEVEL INDOOR AREA	44.84	482
	M²	Sqft

The contents of this SLS Dubai Residences floor plans brochure are for illustrative purposes only. The designs, facilities, amenities, numbering and layout of the units in the Project are not final and may be subject to change. Neither W O W Real Estate Development nor sbe Group (or their respective agents, consultants, affiliates or employees), warrants or assumes any legal liability or responsibility in any way for the accuracy, completeness, or usefulness of any information or illustrations contained within this floor plans brochure. The Developer is owned and operated independently to the brand operator and is solely responsible for the development of the Project. The "SLS" brand name and trade-marks are used under licence.

TWO BEDROOM LOFT







MEYDAN MALL					BURJ AL ARAB
DUBAI CREEK TOV	03 04 PLEX A F	05 06 FLOOR	07 08		13 BURJ KHALIFA
	DI	JPLEX .	A FLOO	RS	
	O7th	14th	22nd	30th	

UNIT TOTAL AREA	165.32	1.779
UPPER LEVEL OUTDOOR AREA	6.61	71
UPPER LEVEL INDOOR AREA	62.96	678
LOWER LEVEL OUTDOOR AREA	12.54	135
LOWER LEVEL INDOOR AREA	83.21	895
	M²	Sqft

The contents of this SLS Dubai Residences floor plans brochure are for illustrative purposes only. The designs, facilities, amenities, numbering and layout of the units in the Project are not final and may be subject to change. Neither W O W Real Estate Development nor sbe Group (or their respective agents, consultants, affiliates or employees), warrants or assumes any legal liability or responsibility in any way for the accuracy, completeness, or usefulness of any information or illustrations contained within this floor plans brochure. The Developer is owned and operated independently to the brand operator and is solely responsible for the development of the Project. The "SLS" brand name and trade-marks are used under licence.

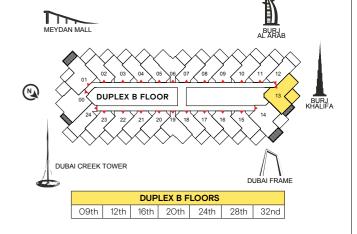
TWO BEDROOM DUPLEX TYPE A







EΑ	UNIT TOTAL AR	A	179.50	1,932
UTDO	UPPER LEVEL O	TDOOR AREA	7.78	84
IDOC	UPPER LEVEL IN	OOR AREA	78.05	840
UTD	LOWER LEVEL C	TDOOR AREA	16.31	176
IDOC	LOWER LEVEL IN	OOR AREA	77.36	832
			M²	Sqft
			M	12



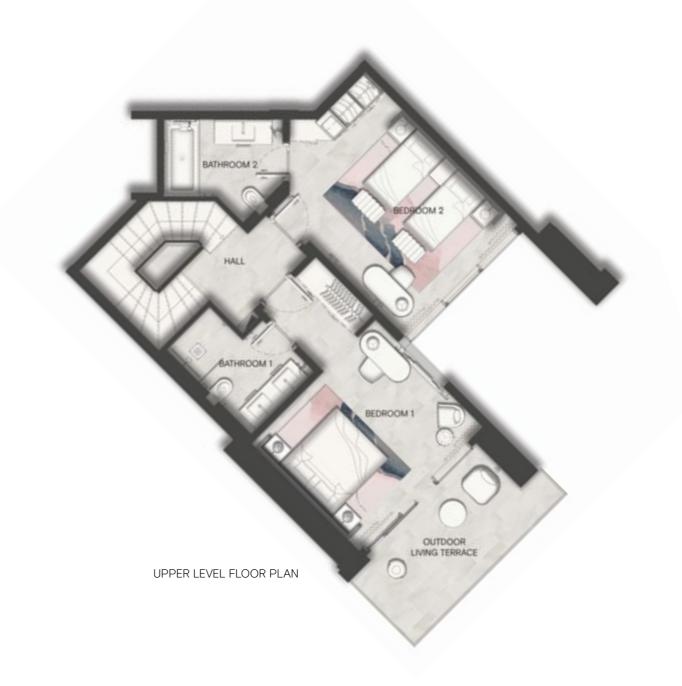
The contents of this SLS Dubai Residences floor plans brochure are for illustrative purposes only. The designs, facilities, amenities, numbering and layout of the units in the Project are not final and may be subject to change. Neither W O W Real Estate Development nor sbe Group (or their respective agents, consultants, affiliates or employees), warrants or assumes any legal liability or responsibility in any way for the accuracy, completeness, or usefulness of any information or illustrations contained within this floor plans brochure. The Developer is owned and operated independently to the brand operator and is solely responsible for the development of the Project. The "SLS" brand name and trade-marks are used under licence.

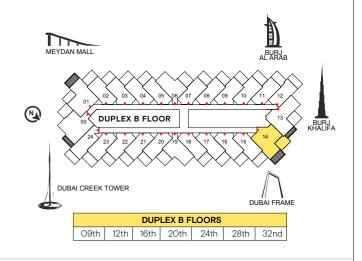
TWO BEDROOM DUPLEX TYPE B





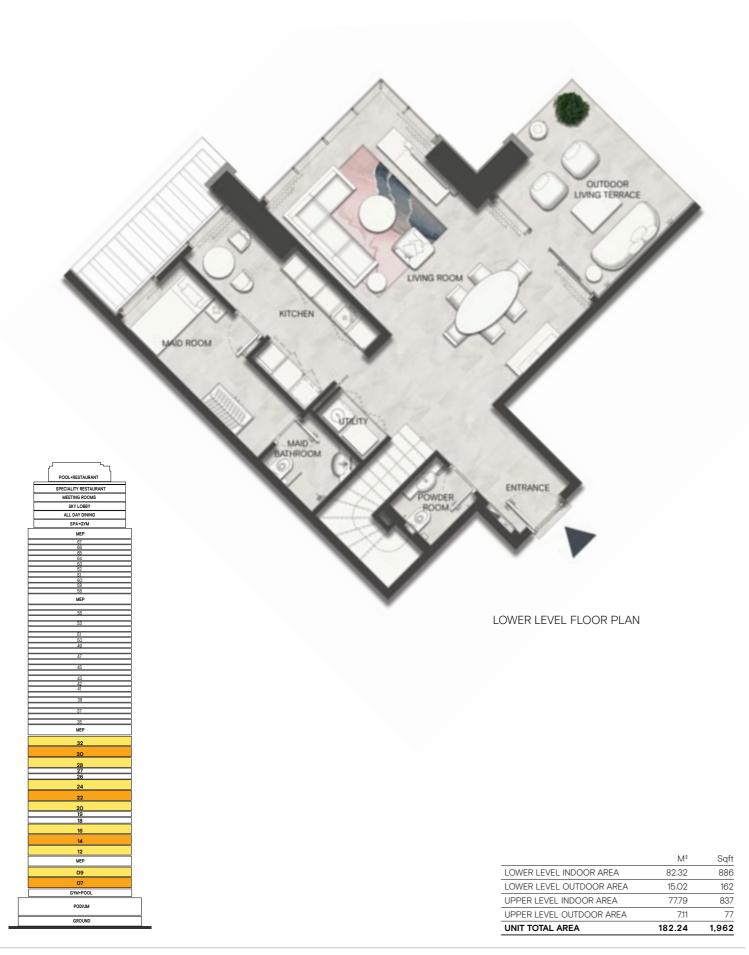
UNIT TOTAL AREA	178.07	1,917
UPPER LEVEL OUTDOOR AREA	12.54	135
UPPER LEVEL INDOOR AREA	75.10	808
LOWER LEVEL OUTDOOR AREA	16.00	172
LOWER LEVEL INDOOR AREA	75.43	802
	M²	Sqft

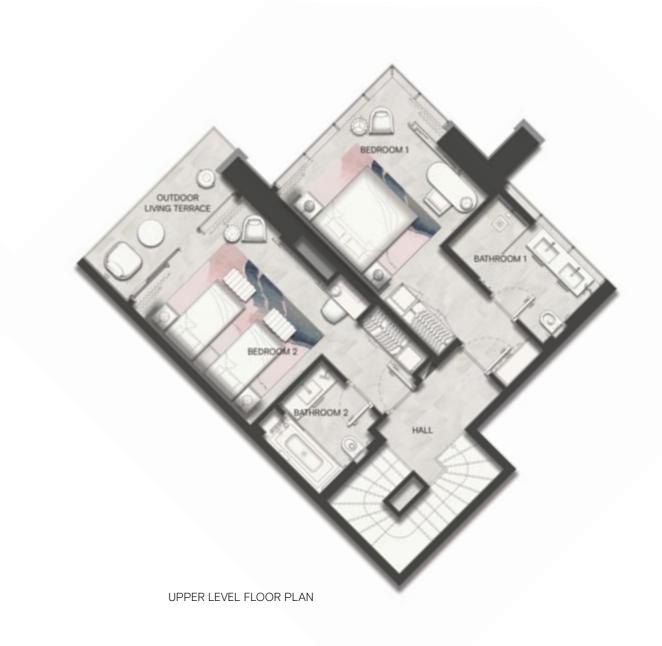


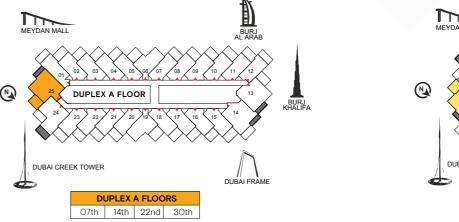


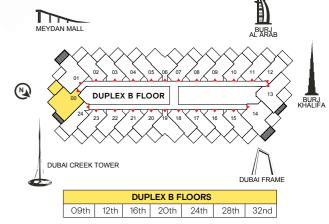
The contents of this SLS Dubai Residences floor plans brochure are for illustrative purposes only. The designs, facilities, amenities, numbering and layout of the units in the Project are not final and may be subject to change. Neither W O W Real Estate Development nor sbe Group (or their respective agents, consultants, affiliates or employees), warrants or assumes any legal liability or responsibility in any way for the accuracy, completeness, or usefulness of any information or illustrations contained within this floor plans brochure. The Developer is owned and operated independently to the brand operator and is solely responsible for the development of the Project. The "SLS" brand name and trade-marks are used under licence.

TWO BEDROOM DUPLEX TYPE C









The contents of this SLS Dubai Residences floor plans brochure are for illustrative purposes only. The designs, facilities, amenities, numbering and layout of the units in the Project are not final and may be subject to change. Neither W O W Real Estate Development nor sbe Group (or their respective agents, consultants, affiliates or employees), warrants or assumes any legal liability or responsibility in any way for the accuracy, completeness, or usefulness of any information or illustrations contained within this floor plans brochure. The Developer is owned and operated independently to the brand operator and is solely responsible for the development of the Project. The "SLS" brand name and trade-marks are used under licence.

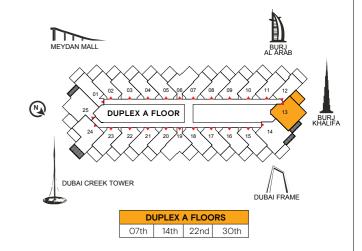
TWO BEDROOM DUPLEX TYPE D







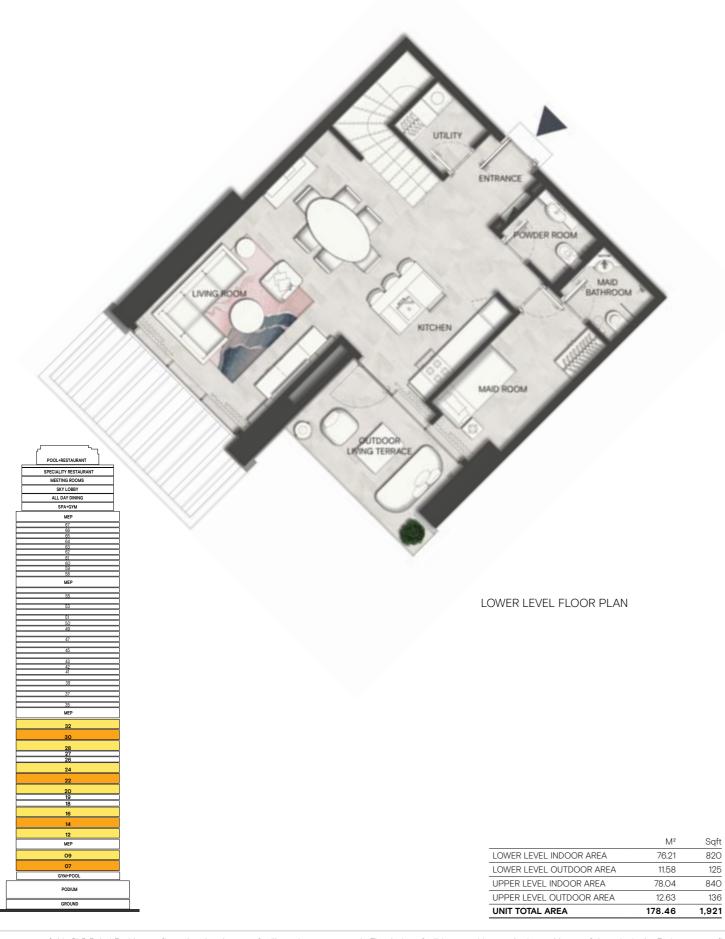
UPPER LEVEL FLOOR PLAN



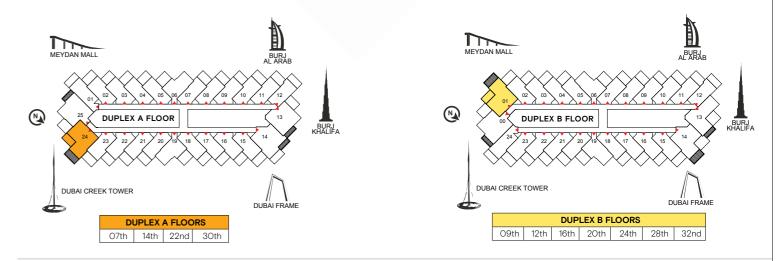
UNIT TOTAL AREA	181.06	1.949
UPPER LEVEL OUTDOOR AREA	7.33	79
UPPER LEVEL INDOOR AREA	80.05	862
LOWER LEVEL OUTDOOR AREA	13.46	145
LOWER LEVEL INDOOR AREA	80.22	863
	M²	Sqft

The contents of this SLS Dubai Residences floor plans brochure are for illustrative purposes only. The designs, facilities, amenities, numbering and layout of the units in the Project are not final and may be subject to change. Neither W O W Real Estate Development nor sbe Group (or their respective agents, consultants, affiliates or employees), warrants or assumes any legal liability or responsibility in any way for the accuracy, completeness, or usefulness of any information or illustrations contained within this floor plans brochure. The Developer is owned and operated independently to the brand operator and is solely responsible for the development of the Project. The "SLS" brand name and trade-marks are used under licence.

TWO BEDROOM DUPLEX TYPE E







UPPER LEVEL FLOOR PLAN

The contents of this SLS Dubai Residences floor plans brochure are for illustrative purposes only. The designs, facilities, amenities, numbering and layout of the units in the Project are not final and may be subject to change. Neither W O W Real Estate Development nor sbe Group (or their respective agents, consultants, affiliates or employees), warrants or assumes any legal liability or responsibility in any way for the accuracy, completeness, or usefulness of any information or illustrations contained within this floor plans brochure. The Developer is owned and operated independently to the brand operator and is solely responsible for the development of the Project. The "SLS" brand name and trade-marks are used under licence.